Table 1:	Major Indicators of Labor Market Activity for New Jersey
	Seasonally Adjusted
	2015 Renchmark

Labor Force Data (resident)								
	<b>Current Month</b>	<b>Previous Month</b>	One Year Ago	Net Change	Net Change			
	Dec. 16 (P)	Nov. 16 (R)	Dec. 15	over the Month	over the Year			
Civilian Labor Force	4,538,100	4,548,700	4,560,900	-10,600	-22,800			
Employment	4,323,000	4,322,300	4,340,900	700	-17,900			
Unemployment	215,100	226,400	220,000	-11,300	-4,900			
Unemployment Rate	4.7	5.0	4.8	-0.3	-0.1			
Employment Data (establishment)								
	<b>Current Month</b>	<b>Previous Month</b>		_	Net Change			
	Dec. 16 (P)	Nov. 16 (R)	Dec. 15	over the Month	over the Year			
Total Nonfarm	4,086,400	4,083,300	4,072,800	3,100	13,600			
Total Private Sector	3,473,000	3,470,400	3,458,200	2,600	14,800			
Goods Producing	396,600	394,500	390,100	2,100	6,500			
Mining & Logging	1,300	1,300	1,400	0	-100			
Construction	153,900	153,000	150,700	900	3,200			
Manufacturing	241,400	240,200	238,000	1,200	3,400			
Service-Providing	3,689,800	3,688,800	3,682,700	1,000	7,100			
Private Service-Providing	3,076,400	3,075,900	3,068,100	500	8,300			
Trade, Transportation & Utilities	869,800	874,000	864,600	-4,200	5,200			
Information	74,700	73,800	73,500	900	1,200			
Financial Activities	257,600	255,900			2,800			
Professional and Business Services	663,700	669,000			-5,500			
Education and Health Services	677,200	673,000			6,500			
Leisure and Hospitality	364,800	364,100		·	600			
Other Services	168,600	166,100			-2,500			
Public Sector	613,400	612,900	· · · · · · · · · · · · · · · · · · ·		-1,200			
		nth Average Chan		200	1,200			
Total Nonfarm	-300	300	13,700	N/A	N/A			
Private Sector	200	1,000			N/A			
	L	Work (not seasona	<u> </u>	IV/A	IV/A			
Manufacturing	40.7	40.2	41.1	0.5	-0.4			
Durable Goods	41.3	40.5	41.0		0.3			
Nondurable Goods	40.3	40.0	41.2	0.3	-0.9			
Hourly Earnings (not seasonally adjusted)*								
Manufacturing	\$22.27	\$22.05		\$0.22	\$2.06			
Durable Goods	\$26.05	\$25.59			\$1.82			
Nondurable Goods	\$19.20	\$19.10			\$2.52			
Weekly Earnings (not seasonally adjusted)**								
Manufacturing	\$906.39	\$886.41	\$830.63	\$19.98	\$75.76			
Durable Goods	\$1,075.87	\$1,036.40			\$82.44			
Nondurable Goods	\$773.76	\$764.00			\$86.54			
	Ţ	Ţ. J. 100	T	72.70	7			

January 19, 2017. P - preliminary, R-revised.

Source: New Jersey Department of Labor and Workforce Development, Division of Economic and Demographic Research.

<sup>\*</sup> Production workers.

<sup>\*\*</sup> Weekly earnings are computed from not seasonally adjusted hourly earnings and hours of work data.

Not   Dec. 16 (P)   Nov. 16 (R)   Dec. 16 (P)   Nov. 16 (R)   Dec. 16 (P)   Nov. 16 (R)   Dec. 15 (P)   Nov. 16 (R)   Dec. 15 (P)   Nov. 16 (R)   Dec. 16 (P)   Nov. 16 (R)   Dec. 16 (P)   Nov. 16 (R)   Dec. 16 (P)   Nov. 16 (R)   Dec. 17 (P)   Nov. 16 (R)   Nov. 16	Table 2: New Jersey Civilian Labor Force Trends 2015 Benchmark						
Dec. 16 (P)					ed		
Civilian Labor Force							Dec. 15
Deemployment   185,700	Civilian Labor Force	`	`		· · · · ·	` ′	4,560,900
Chemphoyment Rate (%)	Resident Employment	4,330,200	4,325,400	4,357,000	4,323,000	4,322,300	4,340,900
Chemphoyment Rate (%)	1 1					1 1	220,000
Labor Force Participation Rate (%)	1 * *	4.1	4.1	4.3		5.0	4.8
New Jersey Civilian Labor Force   Employment   Unemployment   Pate (%)	l * *	63.1	63.1	64.1	63.4	63.6	64.1
Near	1 ' '						61.1
1995	New	Jersey Civilia	1 Labor Force	Annual Avera	nges 1995 - 20	15	
1996	Year	Labor	Force	Emplo	yment	Unemployment	Rate (%)
1997	1995	4,121	,600	3,857	7,500	264,100	6.4
1998	1996	4,205	,200	3,946	5,700	258,600	6.1
1998	1997	4,263	,800	4,039	,800	224,000	5.3
1999	1998	4,246	,400	4,051	.500	194,900	4.6
2000	1999	4,287	,900	4,094	1,600	193,300	4.5
2001	2000			-		•	
2002				Í .	<i>'</i>	•	
2003		, , , , , , , , , , , , , , , , , , ,	<b>,</b>	-		,	
2004				•		•	
2005				•		*	
2006		*	<b>,</b>	•		*	
2007				-		•	
2008		*	<b>,</b>	Í .	<i>'</i>	*	
2009				•		,	
2010				•		•	
2011				•		•	
2012				-		*	
2013				•		•	
2014				•			
Date   Labor Force   Employment   Unemployment   Rate %				-		•	
Seasonally Adjusted Civilian Labor Force Data for New Jersey 2015-2016           Date         Labor Force         Employment         Unemployment         Rate %           Jan 2015         4,546,700         4,257,100         289,600         6.4           Feb         4,546,600         4,261,100         285,500         6.3           Mar         4,545,100         4,265,500         279,600         6.2           Apr         4,542,500         4,270,300         272,200         6.0           May         4,539,400         4,275,500         263,800         5.8           Jun         4,536,900         4,281,500         255,400         5.6           Jul         4,536,500         4,289,000         247,500         5.5           Aug         4,538,800         4,298,200         240,600         5.3           Sep         4,543,400         4,309,000         234,400         5.2           Oct         4,549,200         4,320,400         228,700         5.0           Nov         4,555,000         4,331,300         223,700         4.9           Dec         4,560,900         4,354,800         207,100         4.5           Feb         4,565,900         4,367,600						,	
Jan 2015         4,546,700         4,257,100         289,600         6.4           Feb         4,546,600         4,261,100         285,500         6.3           Mar         4,545,100         4,265,500         279,600         6.2           Apr         4,542,500         4,270,300         272,200         6.0           May         4,539,400         4,275,500         263,800         5.8           Jun         4,536,900         4,281,500         255,400         5.6           Jul         4,536,500         4,289,000         247,500         5.5           Aug         4,538,800         4,298,200         240,600         5.3           Sep         4,543,400         4,309,000         234,400         5.2           Oct         4,549,200         4,320,400         228,700         5.0           Nov         4,555,000         4,331,300         223,700         4.9           Dec         4,560,900         4,367,600         198,400         4.3           Mar         4,561,900         4,378,900         200,700         4.4           Apr         4,586,500         4,372,600         213,900         4.7           May         4,587,100         4,361,300<							5.0
Jan 2015         4,546,700         4,257,100         289,600         6.4           Feb         4,546,600         4,261,100         285,500         6.3           Mar         4,545,100         4,265,500         279,600         6.2           Apr         4,542,500         4,270,300         272,200         6.0           May         4,539,400         4,275,500         263,800         5.8           Jun         4,536,900         4,281,500         255,400         5.6           Jul         4,536,500         4,289,000         247,500         5.5           Aug         4,538,800         4,298,200         240,600         5.3           Sep         4,543,400         4,309,000         234,400         5.2           Oct         4,549,200         4,320,400         228,700         5.0           Nov         4,555,000         4,331,300         223,700         4.9           Dec         4,560,900         4,367,600         198,400         4.3           Mar         4,561,900         4,378,900         200,700         4.4           Apr         4,586,500         4,372,600         213,900         4.7           May         4,587,100         4,361,300<	Date	Labor	Force	Emplo	vment	Unemployment	Rate %
Mar         4,545,100         4,265,500         279,600         6.2           Apr         4,542,500         4,270,300         272,200         6.0           May         4,539,400         4,275,500         263,800         5.8           Jun         4,536,900         4,281,500         255,400         5.6           Jul         4,536,500         4,289,000         247,500         5.5           Aug         4,538,800         4,298,200         240,600         5.3           Sep         4,543,400         4,309,000         234,400         5.2           Oct         4,549,200         4,320,400         228,700         5.0           Nov         4,555,000         4,331,300         223,700         4.9           Dec         4,560,900         4,340,900         220,000         4.8    Jan 2016  4,561,900  4,565,900  4,367,600  198,400  4,3         4.5           Feb         4,565,900         4,367,600         198,400         4.3           Mar         4,579,700         4,378,900         200,700         4.4           Apr         4,586,500         4,372,600         213,900         4.7           May         4,587,100         4,361,300         225,900         5							
Apr       4,542,500       4,270,300       272,200       6.0         May       4,539,400       4,275,500       263,800       5.8         Jun       4,536,900       4,281,500       255,400       5.6         Jul       4,536,500       4,289,000       247,500       5.5         Aug       4,538,800       4,298,200       240,600       5.3         Sep       4,543,400       4,309,000       234,400       5.2         Oct       4,549,200       4,320,400       228,700       5.0         Nov       4,555,000       4,331,300       223,700       4.9         Dec       4,560,900       4,340,900       220,000       4.8     Jan 2016  4,561,900  4,367,600  198,400  4.3  Apr  4,579,700  4,378,900  200,700  4.4  Apr  4,586,500  4,372,600  213,900  4.7  May  4,586,500  4,372,600  213,900  4.7  May  4,587,100  4,361,300  225,900  4.9  Jun  4,579,300  4,346,800  232,500  5.1	Feb	4,546	,600	4,261	,100	285,500	6.3
May 4,539,400 4,275,500 263,800 5.8  Jun 4,536,900 4,281,500 255,400 5.6  Jul 4,536,500 4,289,000 247,500 5.5  Aug 4,538,800 4,298,200 240,600 5.3  Sep 4,543,400 4,309,000 234,400 5.2  Oct 4,549,200 4,320,400 228,700 5.0  Nov 4,555,000 4,331,300 223,700 4.9  Dec 4,560,900 4,340,900 220,000 4.8   Jan 2016 4,561,900 4,367,600 198,400 4.3  Mar 4,579,700 4,378,900 200,700 4.4  Apr 4,586,500 4,372,600 213,900 4.7  May 4,587,100 4,361,300 225,900 4.9  Jun 4,579,300 4,346,800 232,500 5.1	Mar	4,545	,100	4,265	5,500	279,600	6.2
Jun         4,536,900         4,281,500         255,400         5.6           Jul         4,536,500         4,289,000         247,500         5.5           Aug         4,538,800         4,298,200         240,600         5.3           Sep         4,543,400         4,309,000         234,400         5.2           Oct         4,549,200         4,320,400         228,700         5.0           Nov         4,555,000         4,331,300         223,700         4.9           Dec         4,560,900         4,340,900         220,000         4.8    Jan 2016  4,561,900  4,367,600  198,400  4,378,900  200,700  4,4  Apr  4,579,700  4,378,900  200,700  4,4  Apr  4,586,500  4,372,600  213,900  4.7  May  4,587,100  4,361,300  225,900  4.9  Jun         4,9  Jun  4,579,300  4,346,800  232,500  5.1	_						
Jul       4,536,500       4,289,000       247,500       5.5         Aug       4,538,800       4,298,200       240,600       5.3         Sep       4,543,400       4,309,000       234,400       5.2         Oct       4,549,200       4,320,400       228,700       5.0         Nov       4,555,000       4,331,300       223,700       4.9         Dec       4,560,900       4,340,900       220,000       4.8     Jan 2016  4,561,900  4,367,600  198,400  4,3  Apr  4,579,700  4,378,900  200,700  4.4  Apr  4,586,500  4,372,600  213,900  4.7  May  4,587,100  4,361,300  225,900  4.9  Jun  4,579,300  4,346,800  232,500  5.1	· · · · · · · · · · · · · · · · · · ·						
Aug       4,538,800       4,298,200       240,600       5.3         Sep       4,543,400       4,309,000       234,400       5.2         Oct       4,549,200       4,320,400       228,700       5.0         Nov       4,555,000       4,331,300       223,700       4.9         Dec       4,560,900       4,340,900       220,000       4.8     Jan 2016  4,561,900  4,367,600  198,400  4,378,900  200,700  4,4  Apr  4,579,700  4,378,900  200,700  4,4  Apr  4,586,500  4,372,600  213,900  4.7  May  4,587,100  4,361,300  225,900  4.9  Jun  4,579,300  4,346,800  232,500  5.1							
Sep         4,543,400         4,309,000         234,400         5.2           Oct         4,549,200         4,320,400         228,700         5.0           Nov         4,555,000         4,331,300         223,700         4.9           Dec         4,560,900         4,340,900         220,000         4.8           Jan 2016         4,561,900         4,354,800         207,100         4.5           Feb         4,565,900         4,367,600         198,400         4.3           Mar         4,579,700         4,378,900         200,700         4.4           Apr         4,586,500         4,372,600         213,900         4.7           May         4,587,100         4,361,300         225,900         4.9           Jun         4,579,300         4,346,800         232,500         5.1				·			
Oct         4,549,200         4,320,400         228,700         5.0           Nov         4,555,000         4,331,300         223,700         4.9           4,560,900         4,340,900         220,000         4.8    Jan 2016  4,561,900  4,354,800  207,100  4,5 Feb  4,565,900  4,367,600  198,400  4,3 Mar  4,579,700  4,378,900  200,700  4,4 Apr  4,586,500  4,372,600  213,900  4.7 May  4,587,100  4,361,300  225,900  4,9 Jun  4,579,300  4,346,800  232,500  5.1	•	,	*	,	*		
Nov Dec         4,555,000 4,560,900         4,331,300 223,700 220,000         4.9 4.8           Jan 2016         4,561,900         4,354,800         207,100         4.5           Feb         4,565,900         4,367,600         198,400         4.3           Mar         4,579,700         4,378,900         200,700         4.4           Apr         4,586,500         4,372,600         213,900         4.7           May         4,587,100         4,361,300         225,900         4.9           Jun         4,579,300         4,346,800         232,500         5.1				·			
Dec         4,560,900         4,340,900         220,000         4.8           Jan 2016         4,561,900         4,354,800         207,100         4.5           Feb         4,565,900         4,367,600         198,400         4.3           Mar         4,579,700         4,378,900         200,700         4.4           Apr         4,586,500         4,372,600         213,900         4.7           May         4,587,100         4,361,300         225,900         4.9           Jun         4,579,300         4,346,800         232,500         5.1				, , , , , , , , , , , , , , , , , , ,	*		
Feb     4,565,900     4,367,600     198,400     4.3       Mar     4,579,700     4,378,900     200,700     4.4       Apr     4,586,500     4,372,600     213,900     4.7       May     4,587,100     4,361,300     225,900     4.9       Jun     4,579,300     4,346,800     232,500     5.1		*	*				
Feb     4,565,900     4,367,600     198,400     4.3       Mar     4,579,700     4,378,900     200,700     4.4       Apr     4,586,500     4,372,600     213,900     4.7       May     4,587,100     4,361,300     225,900     4.9       Jun     4,579,300     4,346,800     232,500     5.1							
Mar     4,579,700     4,378,900     200,700     4.4       Apr     4,586,500     4,372,600     213,900     4.7       May     4,587,100     4,361,300     225,900     4.9       Jun     4,579,300     4,346,800     232,500     5.1	Jan 2016	4,561	,900	4,354	1,800	207,100	4.5
Apr     4,586,500     4,372,600     213,900     4.7       May     4,587,100     4,361,300     225,900     4.9       Jun     4,579,300     4,346,800     232,500     5.1	Feb	4,565	,900	4,367	,600	198,400	4.3
May 4,587,100 4,361,300 225,900 4.9 Jun 4,579,300 4,346,800 232,500 5.1	Mar	4,579	,700	4,378	3,900	200,700	4.4
Jun 4,579,300 4,346,800 232,500 5.1	*		4,372,600		213,900	4.7	
	May 4,587,100		4,361,300		225,900	4.9	
	Jun	Jun 4,579,300				232,500	5.1
Jul 4,570,600   4,332,100   238,500   5.2	Jul 4,570,600		,600	4,332,100		238,500	5.2
Aug         4,559,400         4,316,700         242,700         5.3	Aug	4,559	,400	4,316	5,700	242,700	5.3
Sep 4,562,700 4,319,400 243,300 5.3	Sep	4,562	,700	4,319	,400	243,300	
Oct 4,561,200 4,321,700 239,500 5.3		4,561	,200	4,321	,700	239,500	
Nov (R) 4,548,700 4,322,300 226,400 5.0	Nov (R)	4,548	,700	4,322	2,300	226,400	
Dec (P) 4,538,100 4,323,000 215,100 4.7		4,538	,100	4,323	3,000	215,100	4.7

Source: New Jersey Department of Labor and Workforce Development, Division of Economic & Demographic Research. January 19, 2017. P - preliminary, R-revised.

Table 3: New Jersey Nonfarm Em Not Seasonally Ac		•	r 2016	
1100 Seusonary 110	<b>y</b> /	Previous Month	One Year Ago	Net Change
Industry	Dec. 16 (P)	Nov. 16 (R)	Dec. 15	over the Year
Total Nonfarm	4,120,600	4,118,900	4,106,500	14,100
Total Private Sector	3,494,400	3,490,900	3,479,000	15,400
Goods Producing	399,500	401,200	392,800	6,700
Mining & Logging	1,300	1,300	1,400	-100
Construction	155,500	158,000	152,300	3,200
Manufacturing	242,700	241,900	239,100	3,600
Durable Goods*	108,500	109,200	109,800	-1,300
Fabricated Metal Products	20,100	20,300	20,500	-400
Machinery Manufacturing	13,900	14,000	13,900	0
Computer and Electronic Products	23,300	23,300	23,300	0
Miscellaneous Manufacturing	18,300	18,400	18,200	100
Nondurable Goods*	134,200	132,700	129,300	4,900
Food Manufacturing	32,900	32,400	32,200	700
Paper Manufacturing	9,900	9,900	10,100	-200
Printing and Related Support	14,200	13,900	14,500	-300
Chemical Manufacturing	46,600	46,200	44,400	2,200
Pharmaceutical and Medicine	23,300	23,700	23,000	300
Service-Providing	3,721,100	3,717,700	3,713,700	7,400
Private Service-Providing	3,094,900	3,089,700	3,086,200	8,700
Trade, Transportation, and Utilities	898,900	891,000	893,700	5,200
Wholesale Trade*	220,700	222,100	218,300	2,400
Retail Trade*	483,900	480,300	485,500	-1,600
Building Material & Garden Equip. and Supplies Dealers	32,600	32,600	31,300	1,300
Food and Beverage Stores	116,500	116,900	116,700	-200
Health and Personal Care Stores	36,900	37,100	35,700	1,200
Clothing and Clothing Accessories Stores	56,800	53,800	58,900	-2,100
Sporting Goods, Hobby, Book, and Music Stores	19,200	18,800	19,900	-700
General Merchandise Stores	87,300	85,300	89,100	-1,800
Transportation, Warehousing, and Utilities	194,300	188,600	189,900	4,400
Utilities*	14,200	14,200	14,300	-100
Transportation & Warehousing*	180,100	174,400	175,600	4,500
Information	74,600	73,900	74,000	600
Publishing Industries (except Internet)	18,400	18,300	18,900	-500
Telecommunications	29,900	29,900	30,000	-100
Internet Service Providers, Web Portals, Data Proc. Srvs.	10,800	10,600	9,900	900
Financial Activities	258,700	256,700	255,100	3,600
Finance and Insurance*	200,900	200,200	198,700	2,200
Securities, Commodity Contracts and Other Fin. Investments	41,800	41,300	41,300	500
Insurance Carriers and Related Activities	88,900	89,300	89,700	-800
Real Estate and Rental/Leasing*	57,800	56,500	56,400	1,400
Professional and Business Services	667,100		672,000	-4,900
Professional, Scientific and Technical Services*	301,800	303,600	299,700	2,100
Management of Companies and Enterprises*	84,300	84,100	83,700	600
Administrative Support & Waste Management/Remediation*	281,000	287,100	288,600	-7,600
Education, Health and Social Assistance Services	682,200	678,200	675,900	6,300
Educational Services*	114,600	114,300	110,800	3,800
Health Care and Social Assistance*	567,600	563,900	565,100	2,500
Hospitals	161,400	161,000	159,500	1,900
Nursing and Residential Care Facilities	97,000	95,900	96,300	700
Social Assistance	83,400	82,400	82,300	1,100
Leisure and Hospitality	346,700	349,900	346,200	500
Arts, Entertainment and Recreation*	54,400	56,600	52,800	1,600
Accommodation and Food Services*	292,300	293,300	293,400	-1,100
Food Services and Drinking Places	247,700	246,900	246,800	900
Other Services	166,700	165,200	169,300	-2,600
Repair and Maintenance	32,000	31,900	33,300	-1,300
Personal and Laundry Services	59,300	58,700	59,500	-200
Religious, Grantmaking, Civic, Professional and Similar Org.	75,400	74,600	76,500	-1,100
Government	626,200			-1,300

January 19, 2017 P - preliminary, R-revised. Shaded rows denote supersector series, \* denote sector series.

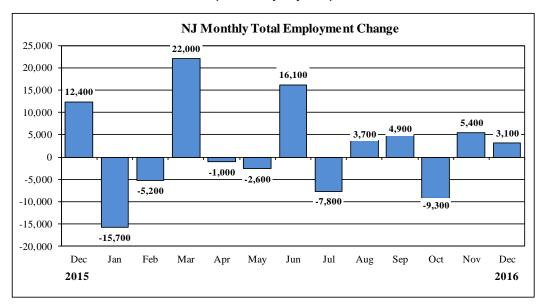
 $Source:\ New\ Jersey\ Department\ of\ Labor\ and\ Workforce\ Development,\ Division\ of\ Economic\ and\ Demographic\ Research.$ 

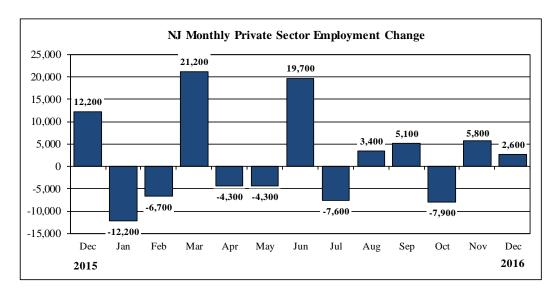
Year         Total         Manufacturing         Construction         Service-Providing           1995         3,597,100         3,023,700         443,000         123,300         2,455,100         573,400           1996         3,634,900         3,064,300         443,000         125,000         2,905,000         570,600           1997         3,719,900         3,149,500         427,300         131,800         2,587,800         570,300           1998         3,801,300         3,229,500         427,300         136,100         2,663,800         571,700           1999         3,901,100         3,323,200         420,500         143,600         2,756,900         577,900           2001         3,996,800         3,393,400         399,100         158,800         2,833,800         603,400           2001         3,996,800         3,569,900         365,100         162,600         2,839,700         614,700           2003         3,977,100         3,353,900         348,000         165,900         2,859,700         634,900           2004         3,997,800         3,362,900         335,700         165,900         2,859,700         634,900           2007         4,076,900         3,427,600         308,400	Table 4: New Jersey Nonfarm Employment 2015 Benchmark							
Year	Annual Averages  Total  Private Sector							
Total		Total		Private	Sector	Comvino	Public	
1995   3.597,100   3.023,700   443,000   123,300   2,455,100   573,400     1996   3.634,900   3.064,300   430,800   125,000   2,506,400   570,600     1997   3,719,800   3,149,500   427,800   131,800   2,563,800   570,500     1998   3.801,300   3,229,500   427,300   136,100   2,663,800   571,700     1999   3,901,100   3,323,200   420,500   143,600   2,756,900   577,900     2000   3,994,500   3,405,200   419,600   149,600   2,834,100   589,400     2001   3,994,500   3,405,200   419,600   149,600   2,834,100   589,400     2001   3,996,800   3,393,400   399,100   158,800   2,833,800   603,400     2002   3,983,600   3,368,900   365,100   162,600   2,839,700   614,700     2003   3,977,100   3,353,900   3365,100   162,600   2,839,700   644,700     2004   3,997,800   3,362,900   335,700   166,900   2,859,700   634,900     2005   4,038,200   3,395,100   327,800   169,100   2,896,500   643,900     2006   4,069,500   3,427,600   308,400   172,300   2,922,900   648,900     2007   4,076,900   3,427,600   308,400   172,300   2,945,200   649,940     2008   4,048,200   3,397,300   295,400   164,500   2,935,800   654,200     2010   3,848,300   3,236,600   260,900   138,600   2,838,700   654,200     2011   3,847,300   3,226,300   246,900   129,900   2,848,200   621,000     2011   3,847,300   3,272,000   240,900   130,400   2,293,400   618,300     2013   3,935,000   3,317,200   238,700   146,000   2,999,100   618,400     2014   3,967,500   3,347,500   238,200   144,500   2,999,100   613,400     2015   4,022,400   3,407,600   238,200   145,700   2,999,100   613,400     Amar   3,991,300   3,374,500   238,200   145,700   3,003,000   613,400     Amar   3,991,300   3,374,500   238,800   141,600   2,990,100   613,400     Amar   4,028,600   3,416,500   238,200   145,700   3,003,000   613,400     Amar   4,028,600   3,416,500   238,300   149,500   3,003,000   613,400     Amar   4,028,600   3,416,600   237,700   146,000   3,003,000   616,600     Amar   4,073,900   3,486,000   237,700   146,000   3,003,000   616,600     Amar   4,073,900	Voor		Total	Manufacturing	Construction			
1996		3 507 100				Ü	573.400	
1997   3,719,800   3,149,500   427,800   131,800   2,587,800   570,300   1998   3,801,300   3,229,500   427,300   136,100   2,663,800   571,700   2000   3,994,500   3,405,200   419,600   149,600   2,834,100   589,400   2001   3,994,500   3,305,200   419,600   149,600   2,834,100   589,400   2001   3,996,800   3,393,400   399,100   158,800   2,833,800   603,400   2002   3,983,600   3,689,900   365,100   162,600   2,839,700   614,700   2003   3,977,100   3,353,900   348,000   160,500   2,843,800   623,200   2004   3,997,800   3,362,900   335,700   165,900   2,859,700   634,900   2005   4,038,200   3,395,100   327,800   169,100   2,996,500   643,100   2006   4,069,500   3,427,600   308,400   172,300   2,945,200   649,400   2008   4,048,200   3,397,300   295,400   164,500   2,335,800   650,900   2009   3,893,900   3,239,600   260,900   138,600   2,838,700   654,200   2010   3,848,300   3,206,400   252,100   129,500   2,848,200   621,000   2011   3,847,300   3,226,300   246,900   139,600   2,848,200   621,000   2013   3,993,300   3,272,000   246,900   139,400   2,848,200   621,000   2013   3,993,300   3,372,000   2246,900   130,400   2,899,400   618,300   2013   3,993,500   3,372,000   246,900   139,600   2,848,200   621,000   2013   3,993,500   3,372,500   238,800   141,600   2,996,6400   619,400   2013   3,993,500   3,374,500   238,200   147,500   2,999,000   618,300   2015   4,022,400   3,407,600   238,200   145,700   2,999,100   613,800   2015   4,022,400   3,407,600   238,200   145,000   3,020,100   614,800   2015   4,022,400   3,407,600   238,200   147,500   3,003,000   613,000   400,000   3,405,000   238,300   144,500   3,020,100   614,800   400,000   3,405,000   238,300   147,500   3,003,000   613,000   3,405,000   238,300   147,500   3,003,000   616,600   4,025,900   3,446,000   237,400   147,500   3,003,000   616,600   4,025,900   3,446,000   237,400   147,500   3,003,000   616,600   4,003,000   3,446,000   238,500   147,500   3,056,400   616,600   4,004,000   3,446,000   237,700   149,500   3,056,400				, ,				
1998   3,801,300   3,229,500   427,300   136,100   2,663,800   571,700   1999   3,901,100   3,323,200   420,500   143,600   2,756,900   577,900   2000   3,994,800   3,495,200   419,600   149,600   2,834,100   589,400   2001   3,996,800   3,393,400   399,100   158,800   2,833,800   603,400   2002   3,983,600   3,368,900   365,100   162,600   2,839,700   614,700   2003   3,977,100   3,353,900   348,000   160,500   2,843,800   623,200   2004   3,997,800   3,362,900   335,700   165,900   2,843,800   632,000   2004   3,997,800   3,362,900   327,800   169,100   2,896,500   643,100   2006   4,069,500   3,427,600   308,400   172,300   2,945,200   648,900   2007   4,076,900   3,427,600   308,400   172,300   2,945,200   649,400   2008   4,048,200   3,397,300   295,400   164,500   2,935,800   659,000   2009   3,893,900   3,229,600   260,900   138,600   2,833,700   654,200   2011   3,847,300   3,226,300   246,900   129,900   2,823,400   641,900   2011   3,847,300   3,226,300   246,900   129,900   2,823,400   641,900   2011   3,847,300   3,226,300   246,900   129,900   2,848,200   621,000   2014   3,967,500   3,348,200   238,800   141,600   2,939,600   618,300   2013   3,935,000   3,347,600   238,200   148,000   3,020,100   614,800   2015   4,022,400   3,407,600   238,200   148,000   3,020,100   614,800   2015   4,022,400   3,407,600   238,200   145,700   2,993,000   613,400   268,000   40,000   3,405,000   237,700   146,000   2,993,000   613,400   40,000,000   3,405,000   238,300   144,600   2,999,100   613,400   40,000,000   3,405,000   238,300   144,600   2,999,100   613,400   40,000   3,405,000   238,300   144,500   3,002,000   616,200   40,000   3,405,000   238,300   144,500   3,003,000   616,200   40,000   3,405,000   238,300   144,500   3,003,000   616,200   40,000   3,405,000   238,300   144,500   3,003,000   616,200   40,000   3,405,000   238,300   149,500   3,003,000   616,200   40,000   3,405,000   238,300   149,500   3,003,000   616,200   40,000   3,405,000   3,446,000   237,700   149,500   3,005,400   616,200				·				
1999				·	·			
2000         3,994,500         3,405,200         419,600         149,600         2,834,100         589,400           2001         3,996,800         3,333,400         399,100         158,800         2,833,800         603,400           2002         3,983,600         3,368,900         365,100         162,600         2,839,700         614,700           2003         3,977,100         3,353,900         335,700         165,900         2,859,700         634,900           2004         3,997,800         3,362,900         335,700         165,900         2,859,700         634,900           2006         4,069,500         3,420,700         321,100         174,900         2,990,500         643,000           2007         4,076,900         3,427,600         308,400         172,300         2,945,200         649,400           2008         4,048,200         3,397,300         295,400         164,500         2,935,800         650,900           2010         3,848,300         3,226,400         252,100         129,500         2,838,700         654,200           2011         3,848,300         3,272,000         240,900         139,400         2,894,400         612,000           2012         3,890,300         3,31			-	·				
2001         3,996,800         3,393,400         399,100         158,800         2,833,800         603,400           2002         3,983,600         3,368,900         365,100         162,600         2,839,700         614,700           2003         3,977,100         3,353,900         348,000         160,500         2,843,800         623,200           2004         3,997,800         3,362,900         335,700         165,900         2,859,700         634,900           2005         4,038,200         3,395,100         327,800         169,100         2,896,500         643,100           2006         4,069,500         3,427,600         321,100         174,900         2,925,200         649,400           2007         4,076,900         3,427,600         308,400         172,300         2,945,200         649,400           2008         4,048,200         3,397,300         295,400         164,500         2,935,800         659,900           2010         3,884,300         3,206,600         252,100         129,500         2,838,700         654,200           2011         3,847,300         3,272,000         240,900         130,400         2,848,200         230,200           2013         3,935,500         3,31								
2002         3,983,600         3,368,900         365,100         162,600         2,839,700         614,700           2003         3,977,100         3,353,900         348,000         160,500         2,843,800         623,200           2004         3,997,800         3,362,900         335,700         165,900         2,859,700         634,900           2005         4,038,200         3,395,100         327,800         169,100         2,896,500         643,100           2006         4,069,500         3,420,700         321,100         174,900         2,922,900         648,900           2007         4,076,900         3,427,600         308,400         172,300         2,945,200         649,400           2008         4,048,200         3,397,300         295,400         164,500         2,935,800         650,900           2010         3,848,300         3,206,400         252,100         129,500         2,838,700         641,900           2011         3,847,300         3,226,300         246,900         129,900         2,848,200         621,000           2012         3,893,300         3,272,000         240,900         130,400         2,899,400         613,700           2013         3,935,000         3,31				,				
2003         3,977,100         3,353,900         348,000         160,500         2,843,800         623,200           2004         3,997,800         3,362,900         335,700         165,900         2,895,700         634,900           2005         4,038,200         3,395,100         327,800         169,100         2,896,500         643,100           2006         4,069,500         3,420,700         321,100         174,900         2,922,900         648,900           2007         4,076,900         3,427,600         308,400         172,300         2,945,200         649,400           2008         4,048,200         3,397,300         295,400         164,500         2,935,800         650,900           2009         3,893,900         3,239,600         260,900         138,600         2,838,700         654,200           2010         3,848,300         3,206,600         252,100         129,900         2,848,200         621,000           2011         3,847,300         3,226,300         246,900         129,900         2,848,200         621,000           2012         3,893,500         3,217,200         238,800         141,600         2,999,600         617,700           2015         4,022,400         3,40								
2004         3,997,800         3,362,900         335,700         165,900         2,859,700         634,900           2005         4,038,200         3,395,100         327,800         169,100         2,896,500         643,100           2006         4,069,500         3,420,700         321,100         174,900         2,922,900         649,800           2007         4,076,900         3,427,600         308,800         172,300         2,945,200         649,800           2008         4,048,200         3,397,300         295,400         164,500         2,935,800         650,900           2009         3,893,900         3,239,600         260,900         138,600         2,838,700         654,200           2010         3,848,300         3,226,300         246,900         129,900         2,848,200         611,900           2012         3,890,300         3,272,000         240,900         130,400         2,899,400         618,300           2013         3,935,000         3,317,200         238,700         137,600         2,939,600         617,700           2014         3,967,500         3,348,200         238,200         148,000         3,904,600         619,400           2015         Jan         3,987,500<				·	· ·			
2005         4,038,200         3,395,100         327,800         169,100         2,896,500         643,100           2006         4,069,500         3,420,700         321,100         174,900         2,922,900         648,900           2007         4,076,900         3,427,600         308,400         172,300         2,945,200         649,400           2008         4,048,200         3,397,300         295,400         164,500         2,935,800         650,200           2009         3,893,900         3,239,600         260,900         138,600         2,838,700         654,200           2010         3,848,300         3,206,400         252,100         129,500         2,823,400         641,900           2011         3,847,300         3,226,300         246,900         129,900         2,848,200         621,000           2012         3,893,300         3,272,000         240,900         130,400         2,899,400         618,300           2013         3,935,000         3,317,200         238,800         141,600         2,966,400         619,400           2015         4,022,400         3,407,600         238,200         148,000         3,021,100         614,800           Feb         3,988,700         3,374				·	·			
2006         4,069,500         3,420,700         321,100         174,900         2,922,900         648,900           2007         4,076,900         3,427,600         308,400         172,300         2,945,200         649,400           2008         4,048,200         3,397,300         295,400         164,500         2,935,800         650,900           2009         3,893,900         3,239,600         260,900         138,600         2,838,700         654,900           2010         3,848,300         3,226,300         246,900         129,900         2,848,200         621,000           2011         3,893,500         3,272,000         240,900         130,400         2,899,400         618,300           2013         3,935,000         3,317,200         238,800         137,600         2,939,600         617,700           2014         3,967,500         3,348,200         238,800         141,600         2,964,00         619,400           2015         4,022,400         3,407,600         238,200         148,000         3,020,100         614,800           2015         Jan         3,987,900         3,375,300         237,700         146,000         2,999,100         613,400           Mar         3,991,300 <td></td> <td></td> <td></td> <td>·</td> <td></td> <td></td> <td></td>				·				
2007         4,076,900         3,427,600         308,400         172,300         2,945,200         649,400           2008         4,048,200         3,397,300         295,400         164,500         2,935,800         650,900           2009         3,893,900         3,239,600         260,900         138,600         2,838,700         654,200           2010         3,848,300         3,206,400         252,100         129,500         2,823,400         641,900           2011         3,843,300         3,226,500         246,900         129,900         2,848,200         621,000           2012         3,890,300         3,272,000         240,900         130,400         2,899,400         618,300           2013         3,935,000         3,317,200         238,700         137,600         2,939,600         617,700           2014         3,967,500         3,488,200         238,800         141,600         2,966,400         619,400           2015         4,022,400         3,477,600         238,200         145,700         2,989,100         613,400           Feb         3,988,700         3,374,500         238,200         145,700         2,993,500         613,400           Mar         3,991,300         3,377,				· ·	· · · · · · · · · · · · · · · · · · ·			
2008         4,048,200         3,397,300         295,400         164,500         2,935,800         650,900           2009         3,893,900         3,239,600         260,900         138,600         2,838,700         654,200           2010         3,848,300         3,226,300         246,900         129,500         2,823,400         641,900           2011         3,847,300         3,226,300         246,900         129,900         2,848,200         621,000           2012         3,890,300         3,272,000         240,900         130,400         2,899,400         617,700           2013         3,935,000         3,317,200         238,700         137,600         2,939,600         617,700           2014         3,967,500         3,348,200         238,800         141,600         2,966,400         619,400           2015         4,022,400         3,407,600         238,200         148,000         3,020,100         614,800           Seasonally Adjusted Monthly Data           2015           Jan         3,987,900         3,374,500         238,200         145,700         2,989,100         613,400           Heb         3,988,700         3,375,500         237,400				· ·				
2009         3,893,900         3,239,600         260,900         138,600         2,838,700         654,200           2010         3,848,300         3,206,400         252,100         129,500         2,823,400         641,900           2011         3,848,300         3,226,300         246,900         129,900         2,848,200         621,000           2012         3,890,300         3,272,000         240,900         130,400         2,899,400         618,300           2013         3,935,000         3,317,200         238,700         137,600         2,939,600         617,700           2014         3,967,500         3,348,200         238,200         148,000         3,020,100         614,800           Seasonally Adjusted Monthly Data           2015         Jan         3,987,900         3,374,500         238,200         145,700         2,989,100         613,400           Seasonally Adjusted Monthly Data           2015           Jan         3,987,900         3,374,500         238,200         145,700         2,989,100         613,400           Mar         3,991,300         3,377,000         146,000         2,993,500         613,800				· ·	, , , , , , , , , , , , , , , , , , ,	-	-	
2010         3,848,300         3,206,400         252,100         129,500         2,823,400         641,900           2011         3,847,300         3,226,300         246,900         129,900         2,848,200         621,000           2012         3,890,300         3,272,000         240,900         130,400         2,899,400         618,300           2013         3,935,000         3,317,200         238,700         137,600         2,939,600         617,700           2014         3,967,500         3,348,200         238,800         141,600         2,966,400         619,400           2015         4,022,400         3,407,600         238,200         148,000         3,020,100         614,800           Seasonally Adjusted Monthly Data           2015           Jan         3,987,900         3,374,500         238,200         145,700         2,989,100         613,400           Feb         3,988,700         3,375,300         237,700         146,000         2,993,500         613,400           Mar         3,991,300         3,377,500         237,400         145,200         2,993,500         613,200           Mar         4,002,500         3,389,300         237,400         147,500				·				
2011         3,847,300         3,226,300         246,900         129,900         2,848,200         621,000           2012         3,890,300         3,272,000         240,900         130,400         2,899,400         618,300           2013         3,935,000         3,317,200         238,700         137,600         2,939,600         617,700           2014         3,967,500         3,348,200         238,800         141,600         2,966,400         619,400           2015         4,022,400         3,407,600         238,200         148,000         3,020,100         614,800           Seasonally Adjusted Monthly Data           2015           Jan         3,987,900         3,374,500         238,200         145,700         2,989,100         613,400           Feb         3,988,700         3,375,300         237,700         146,000         2,990,100         613,400           Mar         3,991,300         3,377,500         237,400         145,200         2,993,500         613,800           Apr         4,002,500         3,389,300         237,400         147,500         3,030,00         613,200           May         4,018,00         3,401,700         238,800 <t< td=""><td></td><td></td><td></td><td>·</td><td>1</td><td></td><td></td></t<>				·	1			
2012         3,890,300         3,272,000         240,900         130,400         2,899,400         618,300           2013         3,935,000         3,317,200         238,700         137,600         2,939,600         617,700           2014         3,967,500         3,348,200         238,800         141,600         2,966,400         619,400           2015         4,022,400         3,407,600         238,200         148,000         3,020,100         614,800           Seasonally Adjusted Monthly Data           2015           Jan         3,987,900         3,374,500         238,200         145,700         2,989,100         613,400           Feb         3,988,700         3,375,300         237,700         146,000         2,999,100         613,400           Mar         3,991,300         3,377,500         237,400         145,200         2,993,500         613,800           Apr         4,002,500         3,389,300         237,400         147,500         3,003,000         613,200           May         4,018,100         3,401,700         238,800         148,500         3,014,000         616,600           Jul         4,021,600         3,405,000         238,800         148,600 </td <td></td> <td></td> <td></td> <td>·</td> <td>•</td> <td></td> <td></td>				·	•			
2013         3,935,000         3,317,200         238,700         137,600         2,939,600         617,700           2014         3,967,500         3,348,200         238,800         141,600         2,966,400         619,400           2015         4,022,400         3,407,600         238,200         148,000         3,020,100         614,800           Seasonally Adjusted Monthly Data           2015         Jan         3,987,900         3,374,500         238,200         145,700         2,989,100         613,400           Feb         3,988,700         3,375,300         237,700         146,000         2,990,100         613,400           Mar         3,991,300         3,375,500         237,400         145,200         2,993,500         613,800           Apr         4,002,500         3,389,300         237,400         145,200         2,993,500         613,800           May         4,018,100         3,401,700         237,800         148,500         3,014,000         616,400           Jun         4,021,600         3,405,000         238,800         148,600         3,023,200         616,600           Jul         4,025,900         3,416,500         238,600         147,600         3,028,900         6				,				
2014         3,967,500         3,348,200         238,800         141,600         2,966,400         619,400           2015         4,022,400         3,407,600         238,200         148,000         3,020,100         614,800           Seasonally Adjusted Monthly Data           2015         Jan         3,987,900         3,374,500         238,200         145,700         2,989,100         613,400           Feb         3,988,700         3,375,300         237,700         146,000         2,990,100         613,400           Mar         3,991,300         3,377,500         237,400         145,200         2,993,500         613,800           Apr         4,002,500         3,389,300         237,400         147,500         3,003,000         613,200           May         4,018,100         3,401,700         237,800         148,500         3,014,000         616,400           Jul         4,021,600         3,405,000         238,300         149,000         3,016,300         616,600           Aug         4,028,600         3,411,700         238,700         148,600         3,029,900         615,100           Sep         4,031,600         3,416,500         238,600         147,600         3,058,200         61								
2015         4,022,400         3,407,600         238,200         148,000         3,020,100         614,800           Seasonally Adjusted Monthly Data           2015         Jan         3,987,900         3,374,500         238,200         145,700         2,989,100         613,400           Feb         3,988,700         3,375,300         237,700         146,000         2,990,100         613,400           Mar         3,991,300         3,377,500         237,400         145,200         2,993,500         613,800           Apr         4,002,500         3,389,300         237,400         147,500         3,003,000         613,200           May         4,018,100         3,405,000         238,300         148,500         3,014,000         616,600           Jul         4,025,900         3,409,700         238,800         148,600         3,023,200         616,600           Jul         4,025,900         3,411,700         238,700         148,400         3,023,200         616,900           Sep         4,031,600         3,416,500         238,600         147,500         3,050,300         613,700           Nov         4,060,400         3,446,000         237,700         149,500         3,056,400				· ·				
Seasonally Adjusted Monthly Data   2015							-	
2015         Jan         3,987,900         3,374,500         238,200         145,700         2,989,100         613,400           Feb         3,988,700         3,375,300         237,700         146,000         2,990,100         613,400           Mar         3,991,300         3,377,500         237,400         145,200         2,993,500         613,800           Apr         4,002,500         3,389,300         237,400         147,500         3,003,000         613,200           May         4,018,100         3,401,700         237,800         148,500         3,014,000         616,400           Jun         4,021,600         3,405,000         238,300         149,000         3,016,300         616,600           Jul         4,025,900         3,409,700         238,800         148,600         3,020,900         616,200           Aug         4,028,600         3,411,700         238,700         148,400         3,023,200         616,900           Sep         4,031,600         3,416,500         238,600         147,600         3,028,900         615,100           Oct         4,051,400         3,446,000         237,700         149,500         3,057,400         614,400           Dec         4,072,800	2015	4,022,400			,	3,020,100	614,800	
Jan         3,987,900         3,374,500         238,200         145,700         2,989,100         613,400           Feb         3,988,700         3,375,300         237,700         146,000         2,990,100         613,400           Mar         3,991,300         3,377,500         237,400         145,200         2,993,500         613,800           Apr         4,002,500         3,389,300         237,400         147,500         3,003,000         613,200           May         4,018,100         3,401,700         237,800         148,500         3,014,000         616,400           Jun         4,021,600         3,405,000         238,300         149,000         3,016,300         616,600           Jul         4,025,900         3,409,700         238,800         148,600         3,020,900         616,200           Aug         4,028,600         3,411,700         238,700         148,400         3,023,200         616,900           Sep         4,031,600         3,416,500         238,600         147,600         3,028,900         615,100           Oct         4,051,400         3,446,000         237,700         149,500         3,057,400         614,400           Dec         4,072,800         3,458,200			Seas	onally Adjusted N	Ionthly Data			
Feb         3,988,700         3,375,300         237,700         146,000         2,990,100         613,400           Mar         3,991,300         3,377,500         237,400         145,200         2,993,500         613,800           Apr         4,002,500         3,389,300         237,400         147,500         3,003,000         613,200           May         4,018,100         3,401,700         237,800         148,500         3,014,000         616,400           Jun         4,021,600         3,405,000         238,300         149,000         3,016,300         616,600           Jul         4,025,900         3,409,700         238,800         148,600         3,020,900         616,200           Aug         4,028,600         3,411,700         238,700         148,400         3,023,200         616,900           Sep         4,031,600         3,416,500         238,600         147,600         3,028,900         615,100           Oct         4,051,400         3,437,700         238,500         147,500         3,057,400         614,400           Dec         4,072,800         3,458,200         238,000         150,500         3,056,400         611,100           Feb         4,057,100         3,460,500								
Mar         3,991,300         3,377,500         237,400         145,200         2,993,500         613,800           Apr         4,002,500         3,389,300         237,400         147,500         3,003,000         613,200           May         4,018,100         3,401,700         237,800         148,500         3,014,000         616,400           Jun         4,021,600         3,405,000         238,300         149,000         3,016,300         616,600           Jul         4,025,900         3,409,700         238,800         148,600         3,020,900         616,200           Aug         4,028,600         3,411,700         238,700         148,400         3,023,200         616,900           Sep         4,031,600         3,416,500         238,500         147,600         3,050,300         615,100           Oct         4,051,400         3,437,700         238,500         147,500         3,050,300         613,700           Nov         4,060,400         3,446,000         237,700         149,500         3,058,100         614,600           2016         Jan         4,057,100         3,446,000         237,700         150,500         3,056,400         611,100           Feb         4,051,900				,	,	, ,		
Apr         4,002,500         3,389,300         237,400         147,500         3,003,000         613,200           May         4,018,100         3,401,700         237,800         148,500         3,014,000         616,400           Jun         4,021,600         3,405,000         238,300         149,000         3,016,300         616,600           Jul         4,025,900         3,409,700         238,800         148,600         3,020,900         616,200           Aug         4,028,600         3,411,700         238,700         148,400         3,023,200         616,900           Sep         4,031,600         3,416,500         238,600         147,600         3,028,900         615,100           Oct         4,051,400         3,437,700         238,500         147,500         3,050,300         613,700           Nov         4,060,400         3,446,000         237,700         149,500         3,057,400         614,600           2016         3         4,072,800         3,439,300         238,500         150,500         3,056,400         611,100           Feb         4,051,900         3,439,300         238,500         150,500         3,068,700         612,600           Mar         4,072,900	Feb						-	
May         4,018,100         3,401,700         237,800         148,500         3,014,000         616,400           Jun         4,021,600         3,405,000         238,300         149,000         3,016,300         616,600           Jul         4,025,900         3,409,700         238,800         148,600         3,020,900         616,200           Aug         4,028,600         3,411,700         238,700         148,400         3,023,200         616,900           Sep         4,031,600         3,416,500         238,600         147,600         3,028,900         615,100           Oct         4,051,400         3,437,700         238,500         147,500         3,050,300         613,700           Nov         4,060,400         3,446,000         237,700         149,500         3,057,400         614,400           Dec         4,072,800         3,458,200         238,000         150,700         3,068,100         611,100           Feb         4,051,900         3,439,300         238,500         149,900         3,049,500         612,600           Mar         4,073,900         3,456,200         238,200         151,300         3,068,700         613,400           Apr         4,072,900         3,456,200	Mar				· · · · · · · · · · · · · · · · · · ·			
Jun         4,021,600         3,405,000         238,300         149,000         3,016,300         616,600           Jul         4,025,900         3,409,700         238,800         148,600         3,020,900         616,200           Aug         4,028,600         3,411,700         238,700         148,400         3,023,200         616,900           Sep         4,031,600         3,416,500         238,600         147,600         3,028,900         615,100           Oct         4,051,400         3,437,700         238,500         147,500         3,050,300         613,700           Nov         4,060,400         3,446,000         237,700         149,500         3,057,400         614,600           2016         3         4,057,100         3,446,000         237,700         150,500         3,056,400         611,100           Feb         4,051,900         3,439,300         238,500         149,900         3,049,500         612,600           Mar         4,073,900         3,456,200         238,000         152,400         3,068,700         613,400           Apr         4,072,900         3,456,200         238,200         151,300         3,065,400         616,700           May         4,070,300	Apr			,			· · · · · · · · · · · · · · · · · · ·	
Jul         4,025,900         3,409,700         238,800         148,600         3,020,900         616,200           Aug         4,028,600         3,411,700         238,700         148,400         3,023,200         616,900           Sep         4,031,600         3,416,500         238,600         147,600         3,028,900         615,100           Oct         4,051,400         3,437,700         238,500         147,500         3,050,300         613,700           Nov         4,060,400         3,446,000         237,700         149,500         3,057,400         614,400           Dec         4,072,800         3,446,000         237,700         150,700         3,056,400         611,100           Feb         4,057,100         3,446,000         237,700         150,500         3,056,400         611,100           Feb         4,051,900         3,439,300         238,500         149,900         3,049,500         612,600           Mar         4,073,900         3,456,200         238,000         152,400         3,068,700         613,400           Apr         4,072,900         3,456,200         238,200         151,300         3,056,300         618,400           Jul         4,086,400         3,471,600	May			237,800	148,500	3,014,000	616,400	
Aug         4,028,600         3,411,700         238,700         148,400         3,023,200         616,900           Sep         4,031,600         3,416,500         238,600         147,600         3,028,900         615,100           Oct         4,051,400         3,437,700         238,500         147,500         3,050,300         613,700           Nov         4,060,400         3,446,000         237,700         149,500         3,057,400         614,400           Dec         4,072,800         3,458,200         238,000         150,700         3,068,100         614,600           2016         Jan         4,057,100         3,446,000         237,700         150,500         3,056,400         611,100           Feb         4,051,900         3,439,300         238,500         149,900         3,049,500         612,600           Mar         4,073,900         3,460,500         238,000         152,400         3,068,700         613,400           Apr         4,072,900         3,456,200         238,200         151,300         3,065,400         616,700           May         4,070,300         3,451,900         239,800         154,500         3,056,300         618,400           Jul         4,086,400	Jun	4,021,600	3,405,000	238,300	149,000	3,016,300	616,600	
Sep         4,031,600         3,416,500         238,600         147,600         3,028,900         615,100           Oct         4,051,400         3,437,700         238,500         147,500         3,050,300         613,700           Nov         4,060,400         3,446,000         237,700         149,500         3,057,400         614,400           Dec         4,072,800         3,458,200         238,000         150,700         3,068,100         614,600           2016	Jul	4,025,900	3,409,700	238,800	148,600	3,020,900	616,200	
Oct         4,051,400         3,437,700         238,500         147,500         3,050,300         613,700           Nov         4,060,400         3,446,000         237,700         149,500         3,057,400         614,400           Dec         4,072,800         3,458,200         238,000         150,700         3,068,100         614,600           2016         Jan         4,057,100         3,446,000         237,700         150,500         3,056,400         611,100           Feb         4,051,900         3,439,300         238,500         149,900         3,049,500         612,600           Mar         4,073,900         3,460,500         238,000         152,400         3,068,700         613,400           Apr         4,072,900         3,456,200         238,200         151,300         3,065,400         616,700           May         4,070,300         3,451,900         239,800         154,500         3,056,300         618,400           Jul         4,086,400         3,471,600         241,400         155,600         3,073,200         614,800           Aug         4,082,300         3,467,400         242,500         153,900         3,070,200         614,900           Sep         4,087,20	Aug	4,028,600	3,411,700	238,700	148,400	3,023,200	616,900	
Nov         4,060,400         3,446,000         237,700         149,500         3,057,400         614,400           Dec         4,072,800         3,458,200         238,000         150,700         3,068,100         614,600           2016         Jan         4,057,100         3,446,000         237,700         150,500         3,056,400         611,100           Feb         4,051,900         3,439,300         238,500         149,900         3,049,500         612,600           Mar         4,073,900         3,460,500         238,000         152,400         3,068,700         613,400           Apr         4,072,900         3,456,200         238,200         151,300         3,065,400         616,700           May         4,070,300         3,451,900         239,800         154,500         3,056,300         618,400           Jun         4,086,400         3,471,600         241,400         155,600         3,073,200         614,800           Aug         4,082,300         3,467,400         242,500         153,900         3,070,200         614,900           Sep         4,087,200         3,472,500         243,200         153,800         3,074,200         614,700	Sep	4,031,600	3,416,500	238,600	147,600	3,028,900	615,100	
Dec         4,072,800         3,458,200         238,000         150,700         3,068,100         614,600           2016         Jan         4,057,100         3,446,000         237,700         150,500         3,056,400         611,100           Feb         4,051,900         3,439,300         238,500         149,900         3,049,500         612,600           Mar         4,073,900         3,460,500         238,000         152,400         3,068,700         613,400           Apr         4,072,900         3,456,200         238,200         151,300         3,065,400         616,700           May         4,070,300         3,451,900         239,800         154,500         3,056,300         618,400           Jun         4,086,400         3,471,600         241,400         155,600         3,073,200         614,800           Jul         4,078,600         3,464,000         242,500         153,300         3,066,900         614,600           Aug         4,082,300         3,467,400         242,100         153,900         3,074,200         614,700           Sep         4,087,200         3,472,500         243,200         153,800         3,074,200         614,700	Oct	4,051,400	3,437,700	238,500	147,500	3,050,300	613,700	
2016         Jan         4,057,100         3,446,000         237,700         150,500         3,056,400         611,100           Feb         4,051,900         3,439,300         238,500         149,900         3,049,500         612,600           Mar         4,073,900         3,460,500         238,000         152,400         3,068,700         613,400           Apr         4,072,900         3,456,200         238,200         151,300         3,065,400         616,700           May         4,070,300         3,451,900         239,800         154,500         3,056,300         618,400           Jun         4,086,400         3,471,600         241,400         155,600         3,073,200         614,800           Jul         4,078,600         3,464,000         242,500         153,300         3,066,900         614,600           Aug         4,082,300         3,467,400         242,100         153,900         3,070,200         614,900           Sep         4,087,200         3,472,500         243,200         153,800         3,074,200         614,700	Nov	4,060,400	3,446,000	237,700	149,500	3,057,400	614,400	
Jan         4,057,100         3,446,000         237,700         150,500         3,056,400         611,100           Feb         4,051,900         3,439,300         238,500         149,900         3,049,500         612,600           Mar         4,073,900         3,460,500         238,000         152,400         3,068,700         613,400           Apr         4,072,900         3,456,200         238,200         151,300         3,065,400         616,700           May         4,070,300         3,451,900         239,800         154,500         3,056,300         618,400           Jun         4,086,400         3,471,600         241,400         155,600         3,073,200         614,800           Jul         4,078,600         3,464,000         242,500         153,300         3,066,900         614,600           Aug         4,082,300         3,467,400         242,100         153,900         3,070,200         614,900           Sep         4,087,200         3,472,500         243,200         153,800         3,074,200         614,700	Dec	4,072,800	3,458,200	238,000	150,700	3,068,100	614,600	
Feb         4,051,900         3,439,300         238,500         149,900         3,049,500         612,600           Mar         4,073,900         3,460,500         238,000         152,400         3,068,700         613,400           Apr         4,072,900         3,456,200         238,200         151,300         3,065,400         616,700           May         4,070,300         3,451,900         239,800         154,500         3,056,300         618,400           Jun         4,086,400         3,471,600         241,400         155,600         3,073,200         614,800           Jul         4,078,600         3,464,000         242,500         153,300         3,066,900         614,600           Aug         4,082,300         3,467,400         242,100         153,900         3,070,200         614,900           Sep         4,087,200         3,472,500         243,200         153,800         3,074,200         614,700	2016							
Mar         4,073,900         3,460,500         238,000         152,400         3,068,700         613,400           Apr         4,072,900         3,456,200         238,200         151,300         3,065,400         616,700           May         4,070,300         3,451,900         239,800         154,500         3,056,300         618,400           Jun         4,086,400         3,471,600         241,400         155,600         3,073,200         614,800           Jul         4,078,600         3,464,000         242,500         153,300         3,066,900         614,600           Aug         4,082,300         3,467,400         242,100         153,900         3,070,200         614,900           Sep         4,087,200         3,472,500         243,200         153,800         3,074,200         614,700	Jan	4,057,100	3,446,000	237,700	150,500	3,056,400	611,100	
Apr         4,072,900         3,456,200         238,200         151,300         3,065,400         616,700           May         4,070,300         3,451,900         239,800         154,500         3,056,300         618,400           Jun         4,086,400         3,471,600         241,400         155,600         3,073,200         614,800           Jul         4,078,600         3,464,000         242,500         153,300         3,066,900         614,600           Aug         4,082,300         3,467,400         242,100         153,900         3,070,200         614,900           Sep         4,087,200         3,472,500         243,200         153,800         3,074,200         614,700	Feb	4,051,900	3,439,300	238,500	149,900	3,049,500	612,600	
May         4,070,300         3,451,900         239,800         154,500         3,056,300         618,400           Jun         4,086,400         3,471,600         241,400         155,600         3,073,200         614,800           Jul         4,078,600         3,464,000         242,500         153,300         3,066,900         614,600           Aug         4,082,300         3,467,400         242,100         153,900         3,070,200         614,900           Sep         4,087,200         3,472,500         243,200         153,800         3,074,200         614,700	Mar	4,073,900	3,460,500	238,000	152,400	3,068,700	613,400	
May         4,070,300         3,451,900         239,800         154,500         3,056,300         618,400           Jun         4,086,400         3,471,600         241,400         155,600         3,073,200         614,800           Jul         4,078,600         3,464,000         242,500         153,300         3,066,900         614,600           Aug         4,082,300         3,467,400         242,100         153,900         3,070,200         614,900           Sep         4,087,200         3,472,500         243,200         153,800         3,074,200         614,700	Apr	4,072,900	3,456,200	238,200	151,300	3,065,400	616,700	
Jun         4,086,400         3,471,600         241,400         155,600         3,073,200         614,800           Jul         4,078,600         3,464,000         242,500         153,300         3,066,900         614,600           Aug         4,082,300         3,467,400         242,100         153,900         3,070,200         614,900           Sep         4,087,200         3,472,500         243,200         153,800         3,074,200         614,700	May	4,070,300	3,451,900	239,800	154,500	3,056,300	618,400	
Jul     4,078,600     3,464,000     242,500     153,300     3,066,900     614,600       Aug     4,082,300     3,467,400     242,100     153,900     3,070,200     614,900       Sep     4,087,200     3,472,500     243,200     153,800     3,074,200     614,700	Jun		3,471,600	241,400	155,600	3,073,200	614,800	
Aug     4,082,300     3,467,400     242,100     153,900     3,070,200     614,900       Sep     4,087,200     3,472,500     243,200     153,800     3,074,200     614,700	Jul	4,078,600	3,464,000	242,500	153,300	3,066,900		
Sep         4,087,200         3,472,500         243,200         153,800         3,074,200         614,700	Aug		3,467,400					
2700 + 100 + 1000 + 1000 + 1000 + 1000 + 1000 + 10000 + 100000 + 100000 + 1000000 + 10000000 + 100000000	Oct	4,077,900	3,464,600	241,400	153,700	3,068,200	613,300	
Nov (R) 4,083,300 3,470,400 240,200 153,000 3,075,900 612,900				· ·			-	
Dec (P) 4,086,400 3,473,000 241,400 153,900 3,076,400 613,400				·				

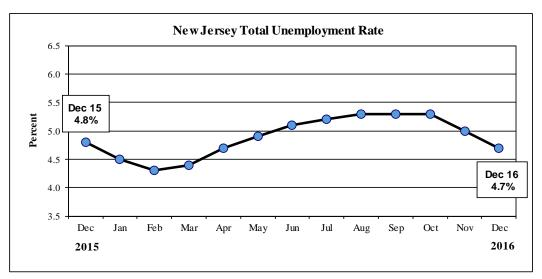
January 19, 2017  $\,$  P - preliminary, R-revised.

Source: New Jersey Department of Labor and Workforce Development, Division of Economic & Demographic Research.

## Key Economic Indicators: December 2016 (Seasonally Adjusted)







January 19, 2017
Source: New Jersey Dept. of Labor and Workforce Development, Division of Economic and Demographic Research.