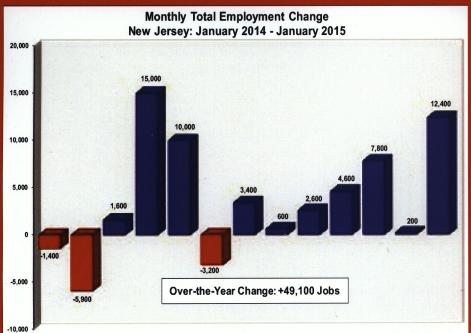
### New Jersey Economy at a Glance: January 2015

You Are Viewing an Archived Copy from the New Jersey State Library

-5,000



Jan-14 Feb-14 Mar-14 Apr-14 May-14 Jun-14 Jul-14 Aug-14 Sep-14 Oct-14 Nov-14 Dec-14 Jan-15

### Total Employment Up in January

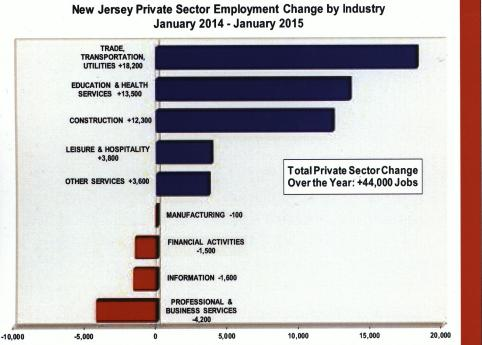
**Monthly Private Sector Employment Change** 

January 2014 - January 2015

-10,000 Jan-14 Feb-14 Mar-14 Apr-14 May-14 Jun-14 Jul-14 Aug-14 Sep-14 Oct-14 Nov-14 Dec-14 Jan-15

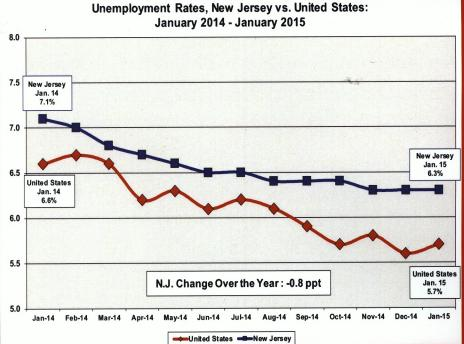
Over-the-Year Change: +44,000 Jobs

# Private Sector Payrolls Expand Over the Year



### Trade, Transport., Utilities Growth Leader Over the Year

Unemployed New Jersey Residents January 2014 - January 2015



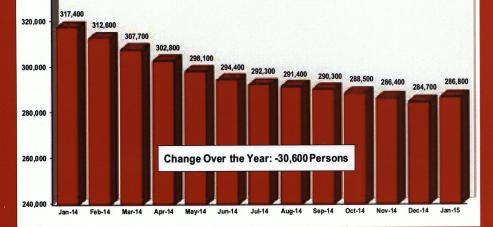
#### Unemployment Rate Lower Over the Year

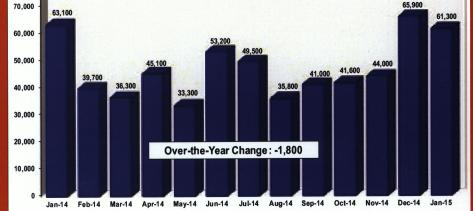
New Jersey Monthly Initial Unemployment Claims January 2014 - January 2015

90,000 -

100,000

80,000





# Unemployed Residents Lower Over the Year

# Initial UI Claims Down in January



360,000

340,00

For questions or further information please contact: Division of Economic & Demographic Research 609-984-2593

