# **State of New Jersey**



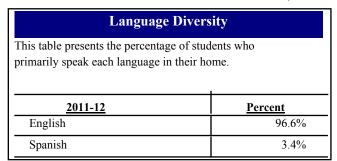
**DEMOGRAPHIC INFORMATION** 

CAPE MAY

CAPE MAY CO SPECIAL SERV

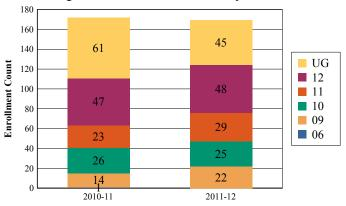
GRADE SPAN 09-12

### 09-0715-020 CAPE MAY COUNTY HIGH SCH 148 CREST HAVEN ROAD CAPE MAY COURT HOUSE,NJ 08210



# **Enrollment by Grade**

This graph presents the count of students who were 'on roll' by grade in October of each school year.

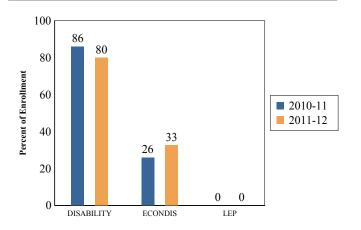


#### **Total School Enrollment Trends**

Note: "UG" represents the count of students who are 'on roll' in this school but who are educated in ungraded classrooms, meaning that the classrooms may contain students from multiple grade levels.

Total School Enrollment		
2010-11	172	
2011-12	169	

### **Enrollment Trends by Program Participation**

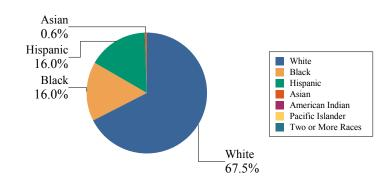


#### **Current Year Enrollment by Program Participation**

current rem zanomene zy rregrum runeneputten		
2011-2012	Count of Students	% of Enrollment
Students with Disability	135	80%
Economically Disadvantaged Students	55	32.5%
Limited English Proficient Students	0	0.0%

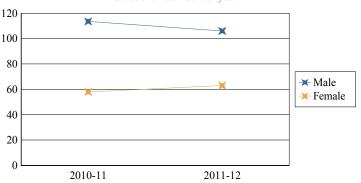
# **Enrollment by Ethnic/Racial Subgroup**

This graph presents the percentages of enrollment for each subgroup defined by the No Child Left Behind Act of 2001



# **Enrollment by Gender**

This graph presents the count of students by gender who were 'on roll' in October of each school year.



	Male	Female
2010-11	114	58
2011-12	106	63

# **State of New Jersey**



SCHOOL CLIMATE

CAPE MAY
CAPE MAY CO SPECIAL SERV

GRADE SPAN 09-12

09-0715-020 CAPE MAY COUNTY HIGH SCH 148 CREST HAVEN ROAD CAPE MAY COURT HOUSE,NJ 08210

# **Length of School Day**

This table presents the amount of time a school is in session for a typical student on a normal school day.

	School	
2011-12	6 Hrs 0 Mins	

### **Student Suspension Rate**

This table presents the percentage of students who were suspended one or more times during the school year.

	School
2011-12	22.5%

# **Instructional Time**

This table presents the amount of time that a typical student is engaged in instructional activities under the supervision of a certified teacher.

2011-12	School	
Full Time	5 Hrs 30 Mins.	
Shared Time	2 Hrs. 45 Mins.	

### **Student Expulsions**

This table presents the number of students who were expelled from the school and district during the school year.

	School	
2011-12	0	

### **Student to Staff Ratio**

This table presents the count of students per faculty member or administrator in the school. All staff are counted in full-time equivalents.

2011-12	School
Faculty	5.0
Administrators	84.5



### **DEMOGRAPHIC INFORMATION**

**CAPE MAY** 

CAPE MAY CO SPECIAL SERV

GRADE SPAN PK-08

09-0715-095 OCEAN ACADEMY 148 CREST HAVEN ROAD **CAPE MAY COURT HOUSE,NJ 08210** 

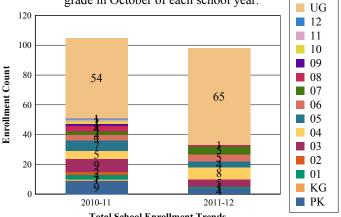
### Language Diversity

This table presents the percentage of students who primarily speak each language in their home.

2011-12	<u>Percent</u>
English	94.4%
Spanish	4.0%
Hebrew	0.8%
Polish	0.8%

# **Enrollment by Grade**

This graph presents the count of students who were 'on roll' by grade in October of each school year.

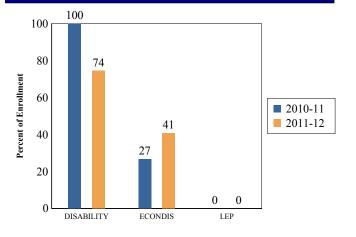


#### **Total School Enrollment Trends**

Note: "UG" represents the count of students who are 'on roll' in this school but who are educated in ungraded classrooms, meaning that the classrooms may contain students from multiple grade levels.

Total School Enrollment		
2010-11	105	
2011-12	98	

### **Enrollment Trends by Program Participation**

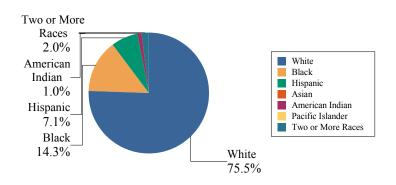


### **Current Year Enrollment by Program Participation**

2011-2012	Count of Students	% of Enrollment
Students with Disability	73	74%
Economically Disadvantaged Students	40	40.8%
Limited English Proficient Students	0	0.0%

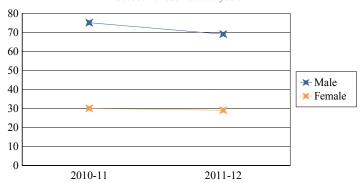
# **Enrollment by Ethnic/Racial Subgroup**

This graph presents the percentages of enrollment for each subgroup defined by the No Child Left Behind Act of 2001



# **Enrollment by Gender**

This graph presents the count of students by gender who were 'on roll' in October of each school year.



	Male	Female
2010-11	75	30
2011-12	69	29



SCHOOL CLIMATE

CAPE MAY
CAPE MAY CO SPECIAL SERV

GRADE SPAN PK-08

09-0715-095 OCEAN ACADEMY 148 CREST HAVEN ROAD CAPE MAY COURT HOUSE,NJ 08210

# **Length of School Day**

This table presents the amount of time a school is in session for a typical student on a normal school day.

	School
2011-12	5 Hrs 45 Mins

### **Student Suspension Rate**

This table presents the percentage of students who were suspended one or more times during the school year.

	School
2011-12	10.2%

# **Instructional Time**

This table presents the amount of time that a typical student is engaged in instructional activities under the supervision of a certified teacher.

2011-12	School
Full Time	5 Hrs 15 Mins.
Shared Time	2 Hrs. 35 Mins.

# **Student Expulsions**

This table presents the number of students who were expelled from the school and district during the school year.

	School
2011-12	0

### **Student to Staff Ratio**

This table presents the count of students per faculty member or administrator in the school. All staff are counted in full-time equivalents.

2011-12	School
Faculty	4.0
Administrators	